

# Extension Agricultural Weather Report

February 07, 2022 - February 14, 2022.

### STATEWIDE CROP SUMMARY

(Data provided by the National Agricultural Statistics Service Crop Progress and Condition Report)

### General

There were 6.5 days suitable for field work.

Precipitation estimates ranged from little rain in some locations to 1.7 inches in Fort Lauderdale (Broward County).

The average temperature ranged from 46.7°F in Niceville (Okaloosa County) to 74.4°F in Key West (Monroe County).

## **Livestock and Pastures**

Pasture condition remained mostly poor throughout the state.

Cattle condition remained mostly fair to good.

# **Crops**

Persistent cold weather negatively impacted crops and slowed harvesting activities.

Spring transplant setting continued for tomatoes, peppers, and cabbage

### **Citrus**

Maximum temperatures were in the high 60s to low 70s across the citrus growing region.

There was some light rainfall reported, with Clermont (Lake County) receiving 0.66 inches.

According to the February 10, 2022 U.S. Drought Monitor, the majority of the citrus growing region was drought free, with abnormally dry conditions reported in some parts of the northernmost counties.

Midseason and late oranges; Honey, Tango, and Orri, tangerines; Minneola tangelos; and red and white grapefruit were all harvested for the fresh market.

Some processing plants were reportedly finished processing early and midseason oranges, and all plants

were to begin taking freeze damaged Valencia oranges this week.

Grove activities included fertilizing; herbicide, pesticide, and nutritional application; mowing; hedging; topping; removal of dead trees; young tree planting; and general grove maintenance.

Irrigation was run frequently in all areas, and canal and irrigation ditch water levels were reported to be low in some locations.

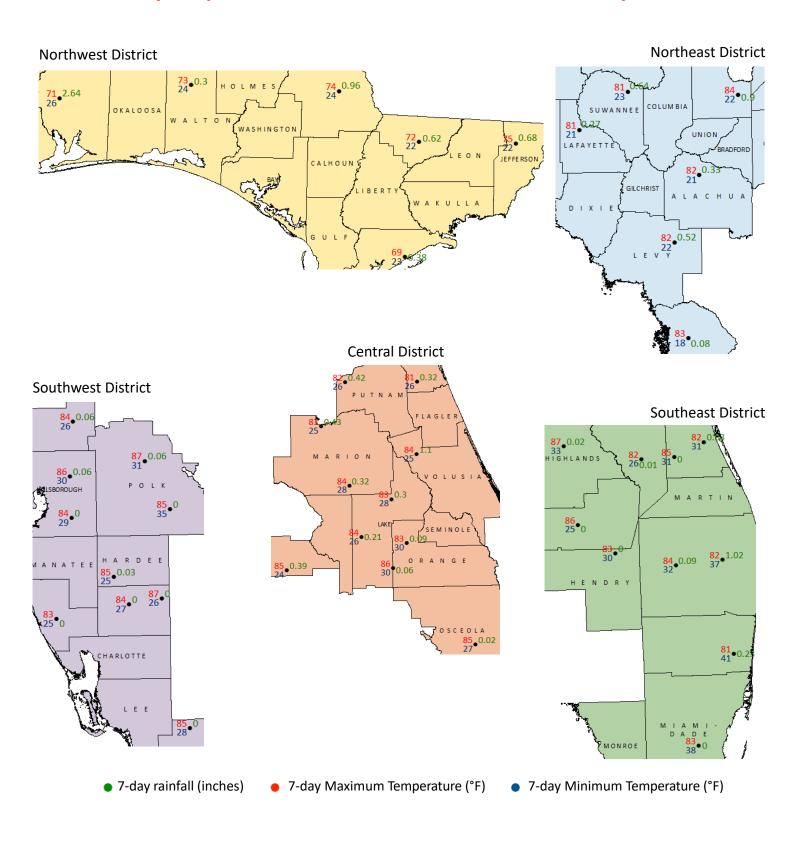
# Soil Moisture Summary

(Data provided by the National Agricultural Statistics Service Crop Progress and Condition Report)

TOPSOIL	THIS WEEK (%)	PREVIOUS WEEK (%)
Very Short	2	2
Short	20	24
Adequate	76	70
Surplus	2	4

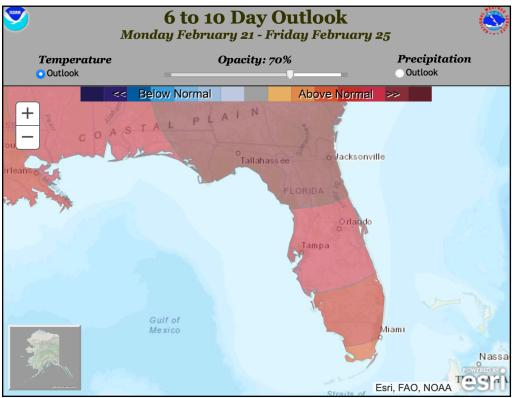


# Weekly Temperature & Rainfall Data from FAWN Stations by District

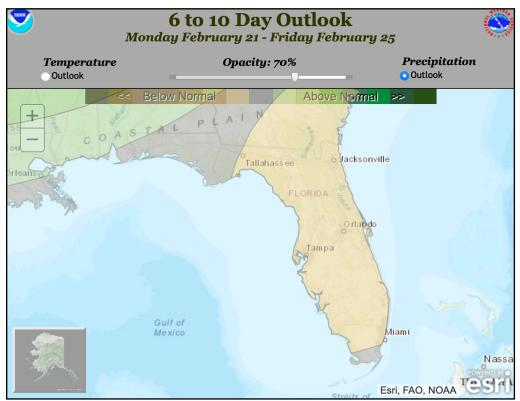




# **NWS 6-10 DAY OUTLOOKS**



**NWS 6-10 day Temperature Outlook** 



**NWS 6-10 day Rainfall Outlook**